# Cynomolgus GDF15 Protein

Cat. No. GDF-CM215



Description	
Source	Recombinant Cynomolgus GDF15 Protein is expressed from HEK293 with hFc tag at the N-Terminus.
	It contains Ala197-Val308.
Accession	G7PWZ3
Molecular Weight	The protein has a predicted MW of 37.9 kDa. Due to glycosylation, the protein migrates to 40-50 kDa based on Bis-Tris PAGE result.
Endotoxin	Less than 1 EU per μg by the LAL method.
Purity	>95% as determined by Bis-Tris PAGE
	>95% as determined by HPLC

## Formulation and Storage

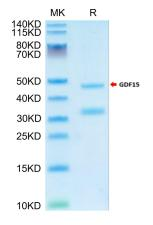
Formulation	Lyophilized from $0.22~\mu m$ filtered solution in PBS (pH $7.4$ ). Normally $8\%$ trehalose is added as protectant before lyophilization.
Reconstitution	Centrifuge the tube before opening. Reconstituting to a concentration more than 100 $\mu$ g/ml is recommended. Dissolve the lyophilized protein in distilled water.
Storage	-20 to -80°C for 12 months as supplied from date of receipt80°C for 3 months after reconstitution.Recommend to aliquot the protein into smaller quantities for optimal storage. Please minimize freeze-thaw cycles.

# **Background**

Growth and differentiation factor 15 (GDF15) is an inflammation-associated hormone with poorly defined biology. Here, we investigated the role of GDF15 in bacterial and viral infections. Inflammation induced GDF15, and that GDF15 was necessary for surviving both bacterial and viral infections, as well as sepsis. The protective effects of GDF15 were largely independent of pathogen control or the magnitude of inflammatory response, suggesting a role in disease tolerance.

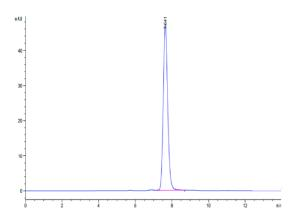
## **Assay Data**

#### **Bis-Tris PAGE**



Cynomolgus GDF15 on Bis-Tris PAGE under reduced condition. The purity is greater than 95%.

#### **SEC-HPLC**



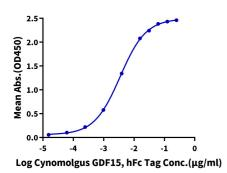
The purity of Cynomolgus GDF15 is greater than 95% as determined by SEC-HPLC.

# KAGTUS

# **Assay Data**

## **ELISA Data**

#### Cynomolgus GDF15, hFc Tag ELISA 0.1µg Cynomolgus GFRAL, His Tag Per Well



Immobilized Cynomolgus GFRAL, His Tag at 1  $\mu$ g/ml (100  $\mu$ l/well) on the plate. Dose response curve for Cynomolgus GDF15, hFc Tag with the EC50 of 3.5 ng/ml determined by ELISA.